
#### 2022-23 Texas Academic Performance Report (TAPR)

This page is intentionally blank.




#### Texas Education Agency 2022-23 Bilingual Education/English as a Second Language (Current EB Students/EL) (TAPR) REUBEN JOHNSON EL (043907112) - MCKINNEY ISD - COLLIN COUNTY

	T I DE Tours	ALD.		
School	Bilingual Early BE-Trans	ALP BE-Dual Bilingual Total Fwo-Way One-Way (Exception) ESL	Content-	
Year State District Campus	Education Exit Late Exit	Two-Way One-Way (Exception) ESL	Based	

## Texas Education Agency 2022-23 STAAR Participation (TAPR) REUBEN JOHNSON EL (043907112) - MCKINNEY ISD - COLLIN COUNTY

	State	District	Campus	African American	Hispanic	White	American Indian		Pacific Islander		Special Ed (Current)	Ed	ously	Non- Continu- ously Enrolled	Econ	EB €EL (Current & Monitored)
Not Included in Accountability: Other Exclusions	1%	0%	0%	0%	0%	0%	-	0%	-	*	0%	*	0%	0%	0%	0%
Not Tested	2%	1%	0%	0%	0%	0%	-	0%	-	*	0%	*	0%	0%	0%	0%
Absent	1%	0%	0%	0%	0%	0%	-	0%	-	*	0%	*	0%	0%	0%	0%
Other	0%	1%	0%	0%	0%	0%	-	0%	-	*	0%	*	0%	0%	0%	0%

#### Texas Education Agency



# Texas Education Agency 2022-23 Graduation Profile (TAPR) REUBEN JOHNSON EL (043907112) - MCKINNEY ISD - COLLIN COUNTY

		Campus Count	Campus Percent	District Count	State Count
	Graduates (2021-22 Annual Gradu	adates)			
Total Graduates		-	-	14,1819.22	AB6816B6
By Ethnicity:					
African American		-	-	288	Ar <b>45,227</b>
Hispanic		-	-	<b>ል</b> ፖለቱ	u1a91,125
White		_	-	945	Annual

## Texas Education Agency 2022-23 CGo}Sj, Career, and Military Readiness (CCMR) (TAPR) REUBEN JOHNSON EL (043907112) - MCKINNEY ISD - COLLIN COUNTY

There is no data for this campus.

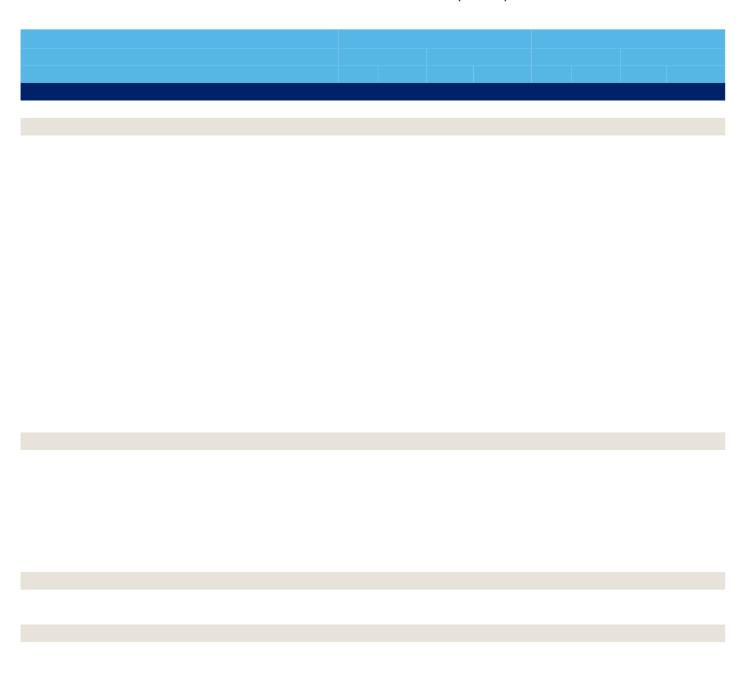
## Texas Education Agency 2022-23 CCMR-Related Indicators (TAPR) REUBEN JOHNSON EL (043907112) - MCKINNEY ISD - COLLIN COUNTY

There is no data for this campus.

## Texas Education Agency 2022-23 Other Postsecondary Indicators (TAPR) REUBEN JOHNSON EL (043907112) - MCKINNEY ISD - COLLIN COUNTY

There is no data for this campus.

#### Texas Education Agency 2022-23 Student Information (TAPR)



#### Texas Education AgencyTexas Education Agency 2022-23 Student Information (TAPR)

## Texas Education Agency 2022-23 Staff Information (TAPR) REUBEN JOHNSON EL (043907112) - MCKINNEY ISD - COLLIN COUNTY

	Campus			
Staff Information	Count/Average	Percent	District	State
Total Staff	43.4	100.0%	100.0%	

## Texas Education Agency 2022-23 Staff Information (TAPR) REUBEN JOHNSON EL (043907112) - MCKINNEY ISD - COLLIN COUNTY

	Campus			
Staff Information	Count/Average	Percent	District	State
Number of Students per Teacher	12.9	n/a	14.6	14.8

Staff Information	Campus	District	State
Experience of Campus Leadership:			
Average Years Experience of Principals	8.0	8.2	6.1
Average Years Experience of Principals with District	8.0	8.0	5.3
Average Years Experience of Assistant Principals	7.0	7.3	5.2
Average Years Experience of Assistant Principals with District	1.0	5.8	4.4
Average Years Experience of Teachers:	10.8	12.4	11.0
Average Years Experience of Teachers with District:	7.1	7.7	6.9
Average Teacher Salary by Years of Experience (regular d	uties only):		
Beginning Teachers	\$59,750	\$60,206	\$53,300
1-5 Years Experience	\$59,587	\$60,225	\$56,516
6-10 Years Experience	\$61,189	\$62,175	\$59,732
11-20 Years Experience	\$65,461	\$65,871	\$63,389
21-30 Years Experience	\$68,936	\$70,228	\$67,876
Over 30 Years Experience	-	\$75,184	\$72,560
Average Actual Salaries (regular duties only):			
Teachers	\$62,881	\$64,448	\$60,717
Professional Support	\$65,284	\$74,516	\$72,022
Campus Administration (School Leadership)	\$84,286	\$88,556	\$85,167
Instructional Staff Percent:	n/a	77.8%	65.1%
Contracted Instructional Staff (not incl. above):	0.0	0.0	2,105.4

	Campus			
Program Information	Count	Percent	District	State
Teachers by Program (populat	ation served):			
Bilingual/ESL Education	0.0	0.0%	5.3%	5.9%
Career and Technical Education	0.0	0.0%	2.7%	5.4%
Compensatory Education	0.0	0.0%	0.4%	3.2%

#### Texas Education Agency 2022-23 Staff Information (TAPR) REUBEN JOHNSON EL (043907112) - MCKINNEY ISD - COLLIN COUNTY

- Indicates there is no data for the item.
- \* Indicates results are masked due to small numbers.
- \*\* When only one student disability or assessment group is masked, then the second smallest student disability or assessment group is masked regardless of size.

  n/ad (\*\*)Tj ET BT /TT4 8.09 Tf 102.16 3sment Ac2sment and tes t Asppl6 3bleis no dtesssessss of size.